FACTS


Manufacturing



Industry Highlights

The Manufacturing Industry captures manufacturing, processing, and packaging of items such as food products, beverages, plastics, clothing, furniture, household products, metal products, machinery, equipment, concrete products and petroleum.

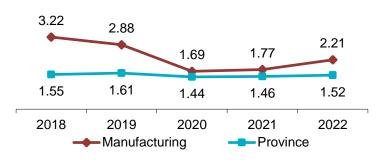
Between 2018 and 2022, annual average employment* increased by 19.6%, from 5,100 to 6,100 in the industry.



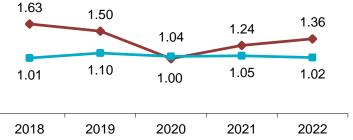
*Source: Statistics Canada – Employment rebased January, 2023

Industry Facts 2022

Lost-time Incidence Rate/100 Employees



Soft Tissue Incidence Rate/100 Employees



Province

Manufacturing





WorkplaceNL

For more information

Contact WorkplaceNL at: 709.778.1552 or 1.800.563.9000 w workplacenl.ca

Health | Safety | Compensation

FACTS

Manufacturing Industry Highlights

continued

Manufacturing	Province									
	2018	2019	2020	2021	2022	2018	2019	2020	2021	2022
Lost-time Claims	164	167	103	110	135	3,522	3,720	3,106	3,259	3,540
Health Care Only Claims	65	80	47	45	42	1,697	1,651	1,161	1,130	1,190
Fatality Claims	3	2	4	1	3	36	26	35	18	30
Paid Weeks (000's)	15.3	15.3	14.7	13.7	13.5	244.3	251.5	262.4	265.1	259.0

Lost-time claims by top 5 type of accidents, 2018-2022

Type of Accident	% Total Lost-time Claims
Overexertion in lifting	11%
Fall to floor, walkway, or other surface	9%
Bending/climbing/crawling/reaching/twisting	6%
Ingestion of substance	5%
Bodily reaction and exertion	5%

Lost-time claims by top 5 parts of body injured, 2018-2022

Body Part	% Total Lost-time Claims
Multiple body parts	11%
Lumbo-sacral region	8%
Finger(s), fingernail(s)	8%
Shoulder, clavicle, scapula, trapezius	8%
Multiple internal abdominal locations	6%

Lost-time claims by top 5 nature of injuries, 2018-2022

Nature of Injury	% Total Lost-time Claims
Sprains, strains, tears	26%
Back pain, hurt back	7%
Cuts, lacerations	7%
Zoonotic bacterial diseases	7%
Soreness, pain, hurt, except the back	6%

Lost-time claims by top 5 occupations, 2018-2022

Occupations	% Total Lost-time Claims
Labourers, food, beverage processing	21%
Welders and related machine operators	11%
Construction trades helpers, labourers	8%
Truck drivers	4%
Construction millwrights/mechanics	4%

e safety@workplacenl.ca

For more information

Contact WorkplaceNL at: 709.778.1552 or 1.800.563.9000 w workplacenl.ca

WorkplaceNL

Health | Safety | Compensation