# Work-related Injuries in Middleaged and Older Workers in Newfoundland and Labrador

Verena Menec, PhD | Nick Turner, PhD







## RATIONALE

### WORK-RELATED INJURIES WORKERS Aged 45+ Years

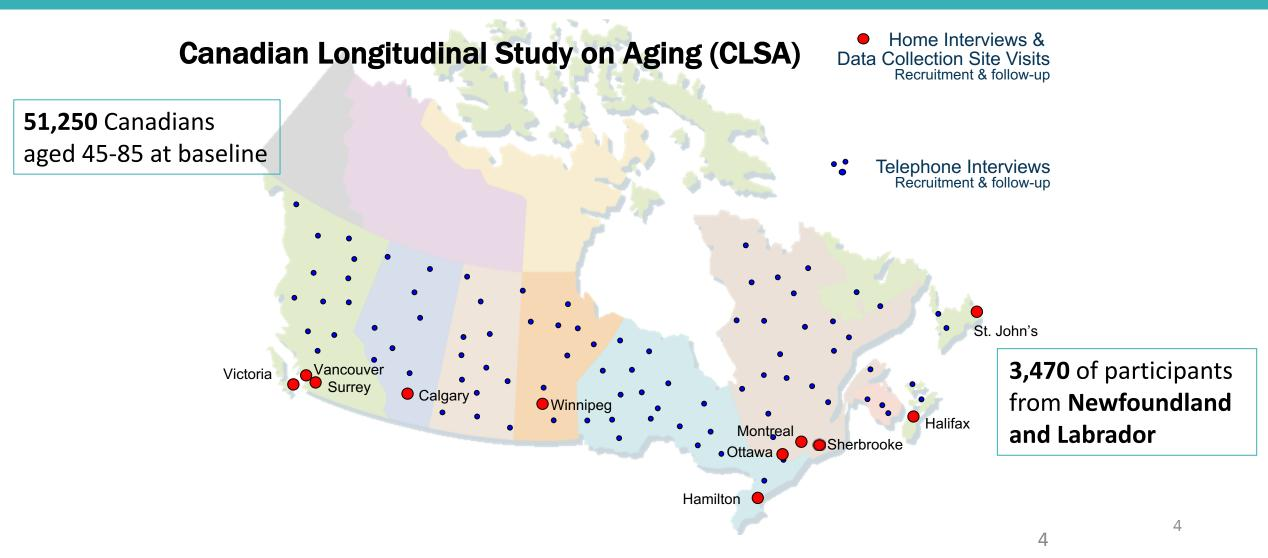


- Canada's population is aging
- Older adults are healthier and living and working longer than those from previous generations (Canadian Institutes for Health Information, 2011)
- Labour force participation rate for older adults in Canada has increased significantly over the last decade (Statistics Canada, 2014)
- Middle-aged and older workers offer many benefits to employers, but may pose significant challenges, including increased risk for specific types of injuries
- There is limited information on rates, risk factors, and health-related outcomes of work-related injuries among middle-aged and older workers in Canada
- Such information can be useful for planning future health and safety measures at work

## **PROJECT OBJECTIVES**

- 1. To describe the characteristics of Newfoundland and Labrador CLSA participants and compare them to Canada
- 2. To examine the incidence of work-related injuries among middle-aged and older workers in Newfoundland and Labrador and the other provinces
- 3. To describe the characteristics associated with work-related injuries among middle-aged and older workers in Newfoundland and Labrador and compare these to the whole of Canada
- 4. To identify the factors associated with work-related injuries among middle-aged and older workers in Newfoundland and Labrador and Canada
- 5. To examine the associations between work-related injuries and various health outcomes (e.g., self-rated general and mental health, use of health services) in middle-aged and older adults as a result of work-related injuries

### METHOD



## Method

### WORK-RELATED INJURIES Workers Aged 45+ Years

#### **Study Measures**

- Sociodemographic characteristics
  - age, sex, marital status, country of birth, location of residence, language most spoken at home, education, household income
- Labour force participation
  - current working status, working schedule, length of time worked at current employer, type of work, business or industry sector
- Injuries
  - activity-limiting injuries, cause of injury, type pf activity when injured, type of injury, work-related injuries

- Health measures
  - self-rated general health, self-rated mental health, self-rated healthy aging, eye-sight rating, hearing rating, chronic conditions, psychological distress, depression, posttraumatic stress disorder (PTSD), life satisfaction
- Health-related behaviours
  - smoking, alcohol use
- Health care utilization
  - over-night hospitalization, use of emergency departments, family physician visits, psychologist visits

## Method

#### WORK-RELATED INJURIES Workers Aged 45+ Years

### Work-related injuries

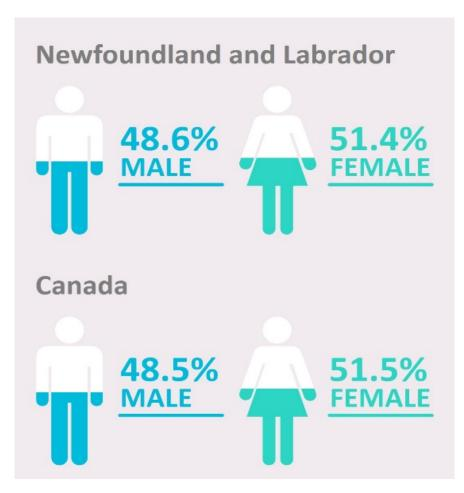
- Data on "cause of injury" and "type of activity when injured" were used to identify persons with a history of work-related injuries
  - Cause of injury was "an incident in your workplace"
  - Type of activity was "working at a job or business including travel to or from work" when injured

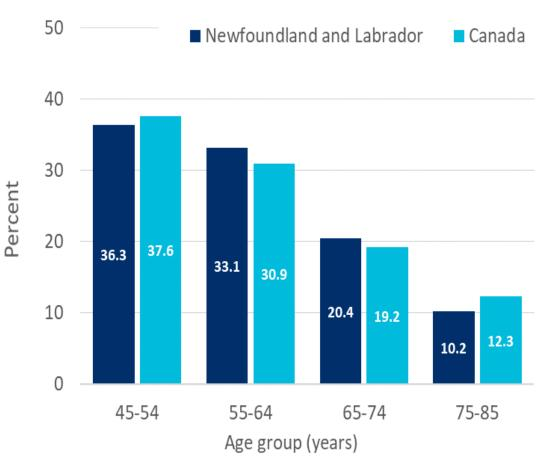
## METHOD

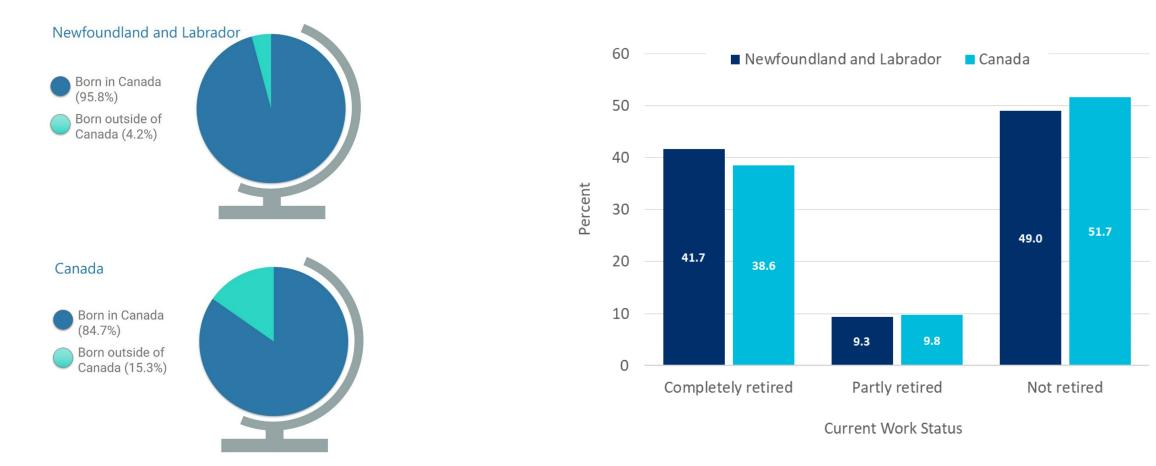
### WORK-RELATED INJURIES WORKERS Aged 45+ Years

### Data analysis:

- Descriptive analyses (e.g., injury rates across provinces)
- Cross-tabulations to compare profiles of those with and without work-related injuries from across Canada and in Newfoundland & Labrador
- Multivariate regression analyses to determine factors associated with work-related injuries
- Multivariate regression analyses to examine the association between work-related injuries and various health outcomes
  - Cross-sectional health measures
  - Longitudinal psychological distress, health care utilization

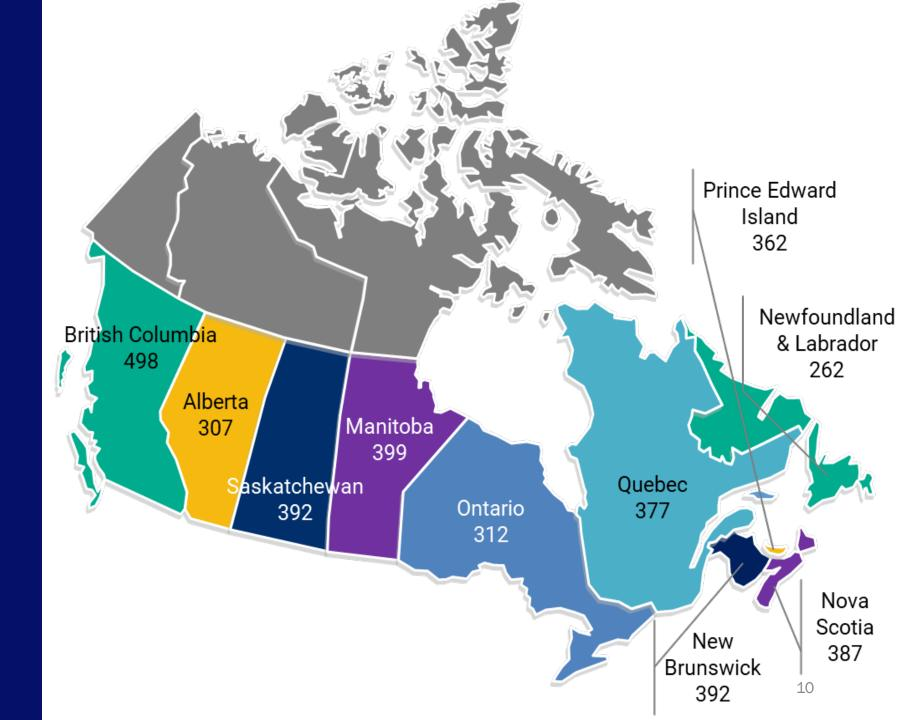






Incidence of work-related injuries per 10,000 middleaged and older workers by Canadian province

WORK-RELATED INJURIES
WORKERS Aged 45+ Years



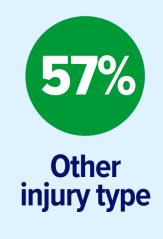
### Work-Related Injuries Workers Aged 45+ Years

### **TYPES OF WORK-RELATED INJURIES**

**NEWFOUNDLAND & LABRADOR** 







# FINDINGS FROM NOC

### WORK-RELATED INJURIES Workers Aged 45+ Years

### **OCCUPATION CHARACTERISTICS**

INJURED WORKERS HAD OCCUPATIONS REQUIRING:





#### WORK-RELATED INJURIES Workers Aged 45+ Years

### Predictors of Work-Related Injuries in **Newfoundland and Labrador** Using Data from the Canadian Longitudinal Study on Aging (CLSA)

#### Notes:

Work-related injuries studied among those who were employed

CI = confidence interval; \*p < .05

Reference categories: Participants aged 55-85 years; Males; Non DCS; Working daytime schedule or shift; Occasional smoker/Former daily smoker/Former occasional smoker/Never smoked

Predictors	AOR	95%	6 CI
Age			
45-54 years	2.676*	1.227	5.834
Sex			
Male	0.676	.342	1.335
Current work schedule			
Evening/night/rotating shift, seasonal, on call, or casual but called as need arises	2.534*	1.219	5.269
Type of Smoker			
Daily smoker/Occasional smoker (former daily smoker)	2.212*	1.000	5.019

WORK-RELATED INJURIES Workers Aged 45+ Years

# There is a **GREATER CHANCE** of being injured at work if workers...



### FINDINGS (CANADA)

### WORK-RELATED INJURIES Workers Aged 45+ Years

### **Predictors of Health-Related Outcomes**

Variables	General Health	Perceived Mental Health	Healthy Aging
	AOR	AOR	AOR
	(99% CI)	(99% CI)	(99% CI)
Age group: 45-54 years	1.092	0.767***	0.913
	(0.955 <i>,</i> 1.248)	(0.646 <i>,</i> 0.911)	(0.799, 1.043)
Sex: Female	1.143*	0.949	1.139*
	(0.995, 1.312)	(0.796, 1.131)	(0.993, 1.306)
Work-related injuries	0.590***	0.804	0.554***
	(0.416 <i>,</i> 0.836)	(0.509 <i>,</i> 1.268)	(0.398, 0.771)

### FINDINGS (CANADA)

### WORK-RELATED INJURIES Workers Aged 45+ Years

### **Predictors of Health-Services Utilization**

Variables	Family Physician Visits	Psychologist Visits	Emergency Department Visits	<b>Overnight</b> Hospitalization
	AOR	AOR	AOR	AOR
	(99% CI)	(99% CI)	(99% CI)	(99% CI)
Age: 45-54	0.600***	1.733***	0.901*	0.547***
	(0.538 <i>,</i> 0.669)	(1.476 <i>,</i> 2.034)	(0.821, 0.989)	(0.467 <i>,</i> 0.640)
Sex: Female	1.575***	1.238**	0.997	0.965
	(1.408 <i>,</i> 1.763)	(1.051 <i>,</i> 1.457)	(0.906, 1.096)	(0.827 <i>,</i> 1.126)
Work-related injuries	1.327	1.256	1.563***	1.613**
	(0.931 <i>,</i> 1.892)	(0.829 <i>,</i> 1.904)	(1.231 <i>,</i> 1.985)	(1.109, 2.345)

### FINDINGS (CANADA)

### WORK-RELATED INJURIES Workers Aged 45+ Years

### Predictors of Life Satisfaction and Psychological Distress

Variables	Life Satisfaction	<b>Psychological Distress</b>	
	Beta Coefficient (99% CI)	Beta Coefficient (99% CI)	
Age group: 45-54 years	0.013 (-0.197, 0.223)	0.49*** (0.30, 0.69)	
Sex: Female	0.065 (-0.151, 0.282)	0.66*** (0.46, 0.87)	
Work-related injuries	-1.696*** (-2.397, -0.995)	1.05** (0.30, 1.79)	

## SUMMARY

- We analyzed data from 3,470 adults in Newfoundland and Labrador and 51,250 middle-age and older adults in Canada who had a baseline assessment and one follow-up assessment obtained as part of the *Canadian Longitudinal Survey on Aging (CLSA)* data.
- The incidence of work-related injuries in middle-aged and older workers in Newfoundland and Labrador was 262 per 10,000, which was the lowest rate of all Canadian provinces.
- Most injuries were classified as sprains or strains (24.8%).

## SUMMARY

- In Newfoundland and Labrador the likelihood of work-related injuries was higher for:
  - a. workers aged 45-54-years vs 55-85-year-olds,
  - b. those who worked non-regular work schedules as opposed to day schedules, and
  - c. Smokers vs non-smokers.

- Additional risk factors emerged for Canada as a whole, which may be due to the larger sample size
- For Canada, the likelihood of work-related injuries was increased for
  - a. workers aged 45-54-years,
  - b. men,
  - c. those with lower personal income,
  - d. those working non-regular schedules or working full-time,
  - e. those with a mood disorder, those with vision problems, and
  - f. smokers.

## SUMMARY

#### WORK-RELATED INJURIES Workers Aged 45+ Years



 Work-related injuries were also associated with poorer perceived general health, healthy aging, and life satisfaction, and higher psychological distress when we controlled for the effects of age, sex, and province of residence.

• Work-related injuries also increased the likelihood of emergency department visits and overnight hospitalizations within about 18 months after the work-related injury.

## STUDY LIMITATIONS

- Small sample size of the CLSA participants from Newfoundland and Labrador
- Self-reported data
- Lack of time lag between work-related injuries and some of the health outcomes
- CLSA lacks a range of job- and work-related variables (NOC codes collected for Newfoundland and Labrador participants reporting job and industry)

## PRACTICAL IMPLICATIONS

- Use of survey vs administrative data to examine work-related injuries
- Knowledge about the most common types of injuries and risk factors can be used in instituting *targeted workplace education and injury-related prevention programs*
  - Create user-friendly educational materials with emphasis on healthy lifestyle, regular vision and hearing tests, stress management
  - Communicate to the more vulnerable groups of workers in NFL:
    - Those with low socio-economic status
    - Those working in occupations requiring the use of equipment, machinery, and tools

## PRACTICAL IMPLICATIONS

### WORK-RELATED INJURIES Workers Aged 45+ Years

Canada

- Knowledge related to health outcomes can inform and enhance the creation and maintenance of safe and healthy work practices and workplaces
  - Improve access to mental health supports and services
  - Ensure that accommodations are made for changes in vision and hearing

MENTAL HEALTH in the Workplace

A psychologically healthy workplace is a respectful and productive environment that makes every reasonable effort to promote and protect the mental health of employees.

#### **BENEFITS OF A PSYCHOLOGICALLY HEALTHY WORKPLACE**



Emploi et

Social Development Canada Développement social Canada

Employment and

For more information: canada.ca/workplace-health-safety

## ACKNOWLEDGEMENTS

- Research team members: Shahin Shooshtari, Caroline Piotrowski, Brenda M. Stoesz, Verena Menec, Nick Turner, and Dimple Bhojwani
- This research was supported by WorkplaceNL.
- It was made possible using data collected by the Canadian Longitudinal Study on Aging (CLSA)
- We wish to thank Scott Nowicki for his assistance in data analysis, Connie Deng for NOC coding, and Alison Fung for design of infographics





