
FACTS

Young Workers



Industry Highlights

A young worker is defined as a person between the age of 15 and 24. They may be at risk of being injured due to lack of occupational health and safety knowledge and work experience. As a result, injuries often occur during the first few weeks on the job.

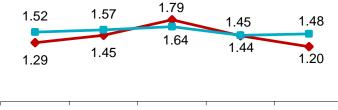
The number of young workers employed in the province fluctuates, with peak employment during the summer months. Between 2017 and 2021, young worker annual average employment* decreased by 1.7%, from 28,700 to 28,200.



*Source: Statistics Canada – Employment rebased January, 2021

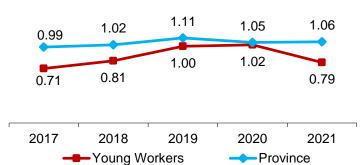
Industry Facts 2021

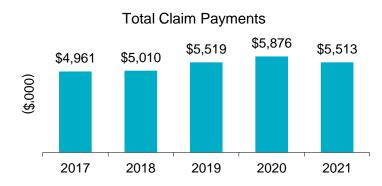
Lost-time Incidence Rate/100 Employees



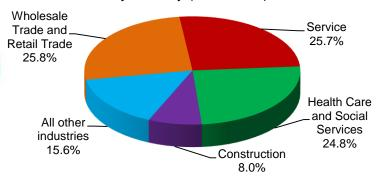


Soft Tissue Incidence Rate/100 Employees





Percentage of Young Worker Lost-time Claims by Industry (2017-2021)



WorkplaceNL



Young Workers Industry Highlights continued

Young Workers Province

	2017	2018	2019	2020	2021	2017	2018	2019	2020	2021
Lost-time	369	390	485	379	338	3,386	3,522	3,720	3,106	3,259
Health Care Only	134	147	153	120	117	1,561	1,697	1,651	1,161	1,130
Fatalities	0	0	1	0	0	25	36	26	35	18
Paid Weeks (000's)	8.1	7.9	8.5	9.5	8.2	243.5	244.3	251.5	262.4	265.1

Lost-time claims by top 5 type of accidents, 2017-2021

Type of Accident	% Total Lost-time Claims
Overexertion in lifting	12%
Fall to floor, walkway, or other surface	12%
Bodily reaction and exertion	7%
Contact with hot objects or substances	5%
Bending/climbing/crawling/reaching/twisting	4%

Lost-time claims by top 5 parts of body injured, 2017-2021

Body Part	% Total Lost-time Claims
Multiple body parts	13%
Knee(s)	7%
Shoulder, clavicle, scapula, trapezius	7%
Hand(s), except finger(s)	6%
Finger(s), fingernail(s)	6%

Lost-time claims by top 5 nature of injuries, 2017-2021

Nature of Injury	% Total Lost-time Claims		
Sprains, strains, tears	36%		
Back pain, hurt back	7%		
Bruises, contusions	6%		
Cuts, lacerations	6%		
Fractures	6%		

Lost-time claims by top 5 occupations, 2017-2021

Occupations	% Total Lost-time Claims
Retail salepersons and sales clerks	7%
Food counter attendants/kitchen/related	6%
Personal care attendants	6%
Licensed practical nurses	5%
Grocery clerks/store shelf stockpersons	5%

e safety@workplacenl.ca

